AC/DC Power Supplies: 50 watts



## 50W CONVECTION COOLED

The LCS series of regulated output convection cooled AC-DC power supplies are designed to provide a cost effective solution for industrial electronics and technology applications. Features include output voltage adjustment, a power 'ON' LED, low stand-by power consumption, output short circuit protection, over current and over voltage protection. Applications include auxiliary power sources, security installations, lighting control, smart home or office control systems, ticketing and vending applications.

#### **Features**

- 50W convection cooled
- ITE & industrial approvals
- Integrated connector cover
- Class B conducted & radiated emissions
- Input voltage range 85-264VAC
- 300VAC withstand voltage for 5s
- Output voltages from 5V to 48VDC
- Efficiency to 90%
- Short circuit, overvoltage & overload protection
- Overvoltage category III
- Conformal coating option
- -30°C to +70°C operating temperature
- 3 year warranty

### **Applications**





Industrial Electronics

recnnology

#### **Dimensions**

3.89" x 3.23" x 1.18" (99.0 x 82.0 x 30.0 mm)

### **Models & Ratings**

Model Number(3)	Output Voltage		Output Current	Ripple & Noise	Efficiency <sup>(2)</sup>	Maximum	Power
Model Number	Nominal	Adjustment Range <sup>(4)</sup>	Output Current	pk to pk <sup>(1)</sup>	Efficiency	Capacitive Load	Power
LCS50US05	5.0V	4.5 - 5.5V	10.0A	80mV	82%	8500μF	50W
LCS50US12	12.0V	10.2 - 13.8V	4.2A	120mV	86%	2000µF	50W
LCS50US15	15.0V	13.5 - 18.0V	3.4A	120mV	88%	1500µF	51W
LCS50US24	24.0V	21.6 - 28.8V	2.2A	150mV	89%	1000μF	53W
LCS50US36	36.0V	32.4 - 39.6V	1.45A	200mV	89%	800μF	52W
LCS50US48	48.0V	43.2 - 52.8V	1.1A	200mV	90%	680µF	53W

#### Notes:

- $1.\ Ripple\ \&\ noise\ measured\ with\ 20MHz\ bandwidth\ and\ 47\mu F\ electrolytic\ capacitor\ in\ parallel\ with\ 0.1\mu F\ ceramic\ capacitor.$
- 2. Typical efficiencies measured at 230VAC full load.
- 3. Add suffix -E to model number to specify conformal coating option, MOQ applies, please contact sales.
- 4. Output power rating must not be exceeded.

AC/DC Power Supplies: 50 watts



## Input

Characteristic	Minimum	Typical	Maximum	Units	Notes & Conditions
	85	115/230	264	VAC	Derate output power linearly from 100% at 100VAC to 80% at 85VAC
Input Voltage - Operating	120		373	VDC	Alternative input. Not to be used in addition to AC input. DC input not included in safety approvals, external DC rated fuse required. Derate output power linearly from 100% at 140VDC to 80% at 120VDC
Input Frequency	47	50/60	63	Hz	
Surge Withstand	300VAC for maximum 5s				
Innest Comment Full Load		1.2			115VAC
Input Current - Full Load		0.8		А	230VAC
No Load Input Power			0.3	W	
Inrush Current		30			115VAC cold start at 25°C ambient
inrush Current		50		А	230VAC cold start at 25°C ambient
Earth Leakage Current			0.75	mA	230VAC/50Hz (Typ)
Input Protection	T3.15A / 250VAC Internal fuse fitted in line				
Overvoltage Category	Category III, designed to meet EN61558				

## Output

Characteristic	Minimum	Typical	Maximum	Units	Notes & Co	onditions
Output Voltage	5		48	VDC	See Mode	s & Ratings table
Initial Set Accuracy		±2		% Full load	Full land	LCS50US05
		±1			Full load	All other models
Voltage Adjustment			±10	%		
Minimum Load	0			А	No minimum load required	
Start Up Delay			300	ms	115/230VAC full load	
11-1-11- Ti		8			115VAC	
Hold Up Time		30		ms	230VAC	
Drift			±0.03	%	After 20 minutes warm up, 230VAC, 0°C to 50°C	
Line Regulation			±0.5	%	100-264VA	C, full load
Load Regulation			±1	%	0-100% LCS50US05	LCS50US05
			±0.5		load	All other models
Transient Response			10	%	Recovery v	vithin 1% in less than 3ms for a 50-75% and 75-50% load
Ripple & Noise	80		200	mV pk-pk	20MHz bandwidth and 47μF electrolytic capacitor in parallel with 0.1μF ceramic capacitor. See Models & Ratings table	
Over/Undershoot			10	%	Full load	
			6.3		LCS50US0	05
			16.2		LCS50US1	2
			21.75		LCS50US1	
Overvoltage Protection			33.6	VDC	LCS50US2	Auto recovery
			48.6		LCS50US3	36
			60.0		LCS50US4	18
Overload Protection	110		200	%	Nominal or	utput current, auto recovery
Temperature Coefficient		±0.03		%/°C		,
Short Circuit Protection			5	S	Trip and re	start, auto recovery

AC/DC Power Supplies: 50 watts



#### Genera

Characteristic	Minimum	Typical	Maximum	Units	Notes & Conditions
Efficiency		89		%	230VAC Full load (see Models & Ratings table)
Isolation: Input to Output	4000			VAC	
Input to Ground	2000			VAC	Class I construction
Output to Ground	1250			VAC	
Switching Frequency		65		kHz	
Power Density			3.37	W/in³	
Mean Time Between Failure	300			khrs	MIL-HDBK-217F, Notice 2 +25°C GB
Weight		0.396 (180)		lb(g)	
Case Material	Aluminium chassis with vented galvanized steel cover				
Conformal Coating Option	Acrylic resin, UL94V-0 rated, certified (UL No. E351072), minimum 30µm coating thickness. Add suffix -E to part number				

#### **Environmental**

Characteristic	Minimum	Typical	Maximum	Units	Notes & Conditions
Operating Temperature	-30		+70	°C	See derating curve
Storage Temperature	-40		+85	°C	
Cooling	Natural convection				
Humidity	5		90	%RH	Non-condensing
Operating Altitude			5000	m	
Shock and Vibration	Tested according to EN60068-2-27, 10 - 500Hz, 5g (1H) for each X, Y and Z plane				

## EMC: Emissions

Phenomenon	Standard	Test Level	Notes & Conditions
Conducted	EN55032	Class B	
Radiated	EN55032	Class B	
Harmonic Current	EN61000-3-2	Class A	

### **EMC: Immunity**

Phenomenon	Standard	Test Level	Criteria	Notes & Conditions
ESD Immunity	EN61000-4-2	3	А	Contact ±6kV / Air ±8kV
Radiated Immunity	EN61000-4-3	3	А	10V/m
EFT	EN61000-4-4	3	А	±2kV
Surge	EN61000-4-5	Installation class 4	А	Line to line ±2kV, line to ground ±4kV
Conducted	EN61000-4-6	3	А	10Vrms
Dips	EN61000-4-11	Dip. 100% (0VAC), 10ms Dip. 100% (0VAC), 20ms Dip. 60% (88VAC), 200ms Dip. 30% (154VAC), 500ms Dip. 20% (176VAC), 5000ms	А	
Interrupt		Int. 100% (0VAC), 5000ms	В	0%, 70%

AC/DC Power Supplies: 50 watts

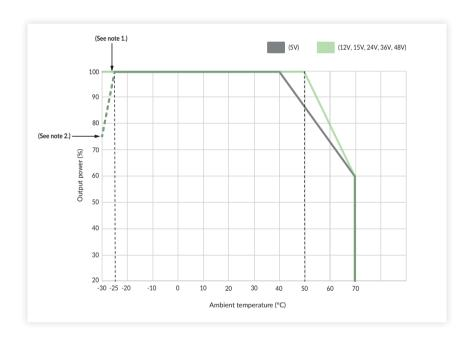


## Safety Approvals

Safety Agency	Standard	Notes & Conditions
UL	UL62368-1	Information Technology
TUV	EN62368-1	Information Technology
CE	LVD	

### **Application Notes**

### **Temperature Derating**



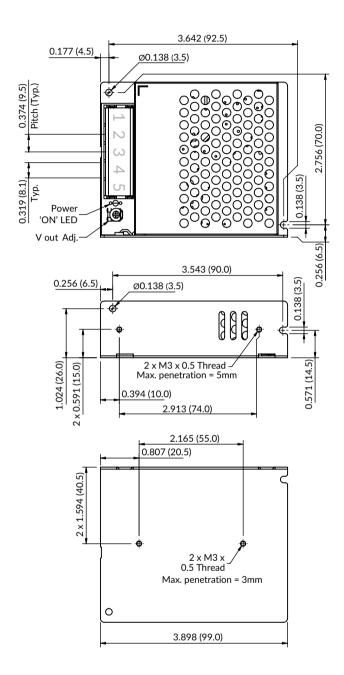
#### Notes:

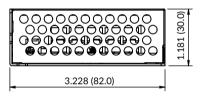
- 1. With 230VAC or 140VDC input no derating below -25°C
- 2. With input at 100VAC or 120VDC derate output power to 75%

AC/DC Power Supplies: 50 watts



**Mechanical Details** 





Pin-Out				
Pin	Function			
1	AC(L)			
2	AC(N)			
3	<b>=</b>			
4	-Vo			
5	+Vo			

Connector torque: M3.5, 0.8Nm

#### Notes:

- 1. All dimensions are in inches (mm).
- 2. Tightening torque: M3, 0.4Nm fixings
- 3. General tolerances: ±0.039 (±1.00)
- 4. Chassis must be connected to protective earth.

REV (F0-0G-2F)